2016 BRINGING ADMINISTRATORS TOGETHER CONFERENCE

# Big Questions, Big Data, & Big Answers

April 14, 2016

UNIVERSITY OF ILLINOIS AT CHICAGO



707South Morgan Stre



#### **Workshop Presenters**

- Name: Herminio Morelos
  - Title: Assistant Dean for Business, Finance, & HR, Nursing
  - Contact Information: hmorelos@uic.edu
- Name: Dale Rush
  - Title: Associate Dean for Administrative Affairs, Pharmacy
  - Contact Information: dalerush@uic.edu
- Name: Todd Van Neck
  - Title: Associate Dean for Administration, Medicine
  - Contact Information: tvanneck@uic.edu
- Name: Marissa King
  - Title: Assistant Director, Budget & Resource Planning, Pharmacy
  - Contact Information: mlking2@uic.edu
- Name: Eric McMinoway
  - Title: Associate Director of Data Analytics, Nursing
  - Contact Information: emcmin@uic.edu



#### Workshop Presenters - continued

Name: Brian Weaver

Title: Assistant Director of Business and Financial Operations, Nursing Contact Information: bweaver2@uic.edu

Name: Phoenix Wan

Title: Director of Decision Support, Medicine

Contact Information: phoenix@uic.edu



#### Please ...

- Turn off cell phones.
- Avoid side conversations.
- Sign the attendance roster.
- Complete the evaluation at the end of the workshop.

We have about 30 minutes of material to present, then will use the remaining time for questions.



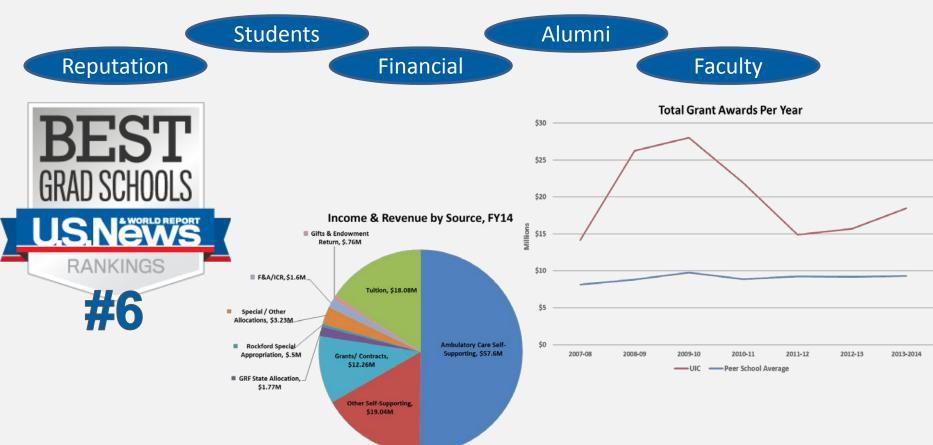
#### Workshop Objectives

- Understanding what the big questions are identifying desired outcomes or goals, analyzing the information, and determining whether the goals are being met
- Identifying the challenges and pitfalls in working with university and other big data
- Exposing the audience to multiple tools and approaches to analyzing big data
- Determining how to share the information what tools to use, who the audience is/should be, what information is most relevant to them and in what format that information is most easily consumed.



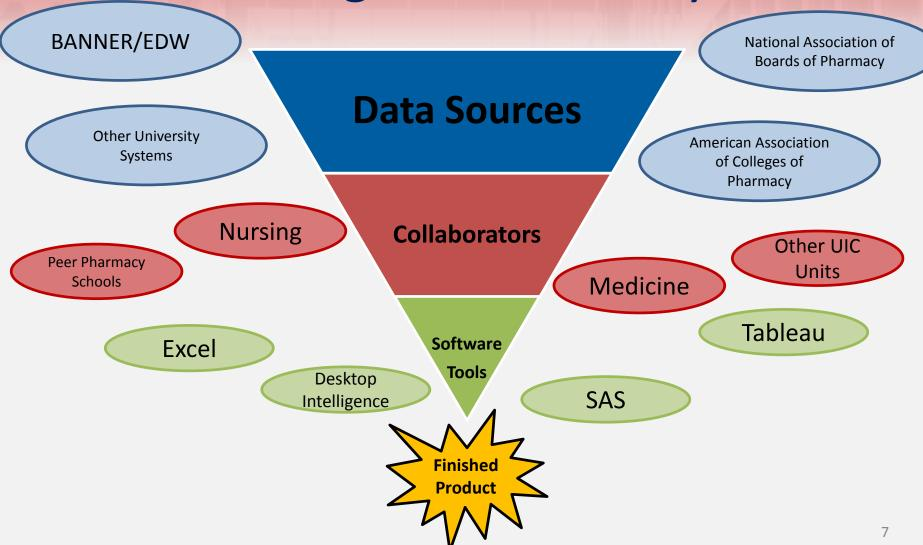
## College of Pharmacy

College-wide Dashboard



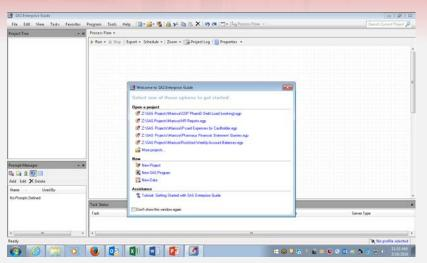


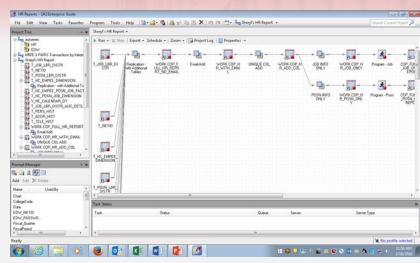
## College of Pharmacy

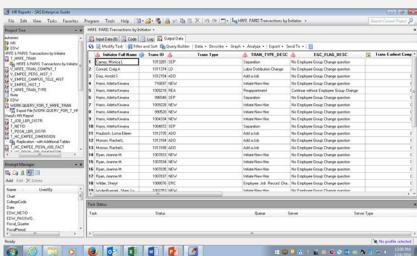




## College of Pharmacy

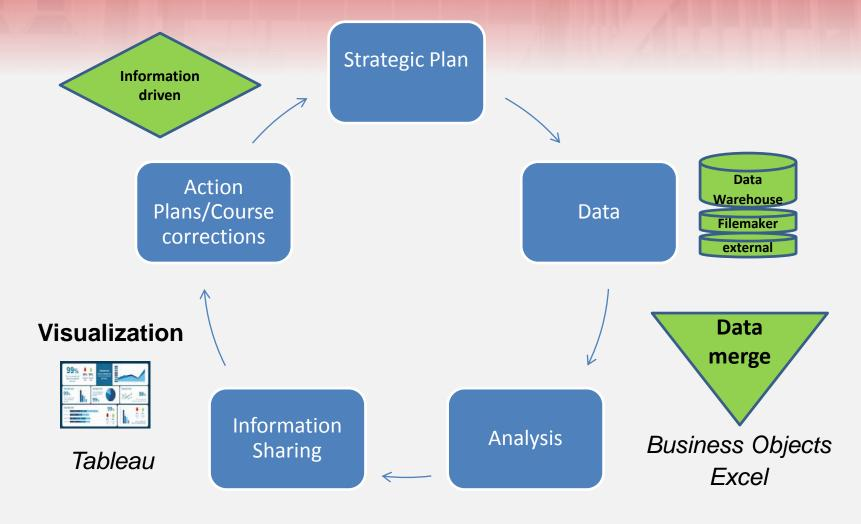






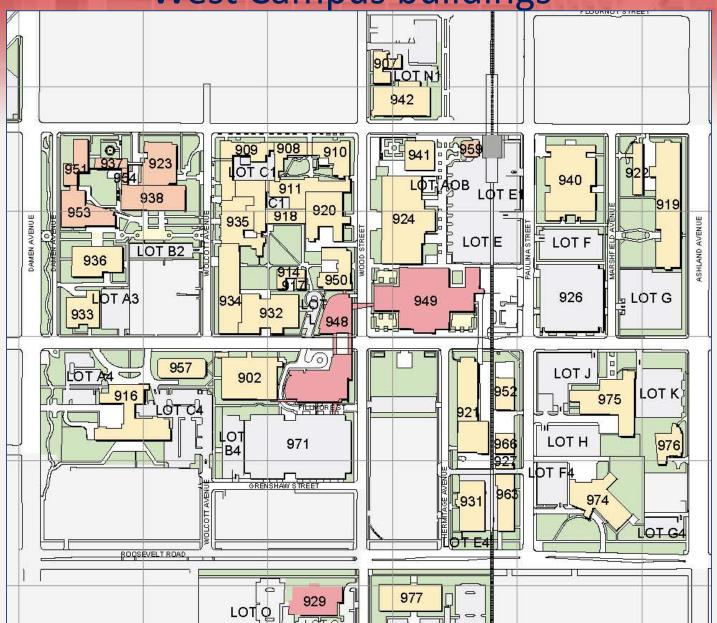


## College of Nursing



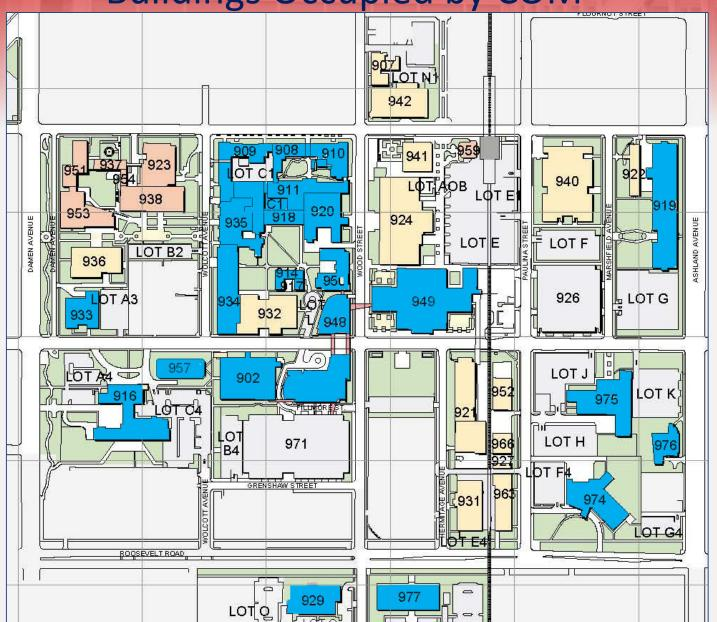


West Campus buildings





#### **Buildings Occupied by COM**



#### 2016 BRINGING ADMINISTRATORS TOGETHER CONFERENCE

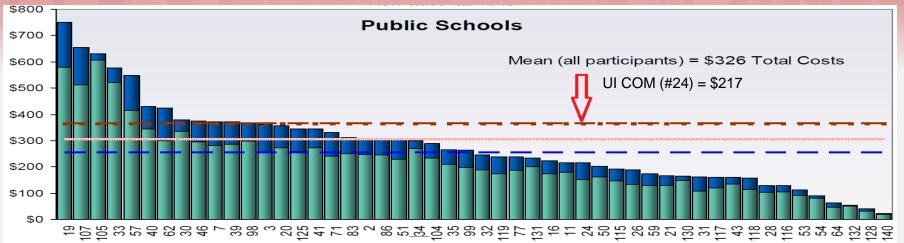
COM Peer Data: Sponsored Programs Expenditures per Net Assignable Square Foot (NASF)

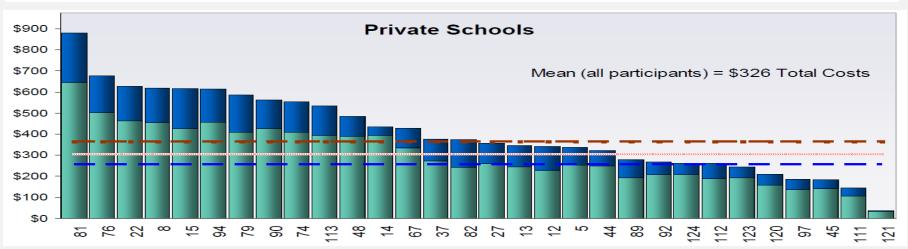
Purpose: Reflects productivity of research space

Higher Number is Favorable

Formula: Sponsored Programs "Recorded" Expenditures

Non-class lab NASF



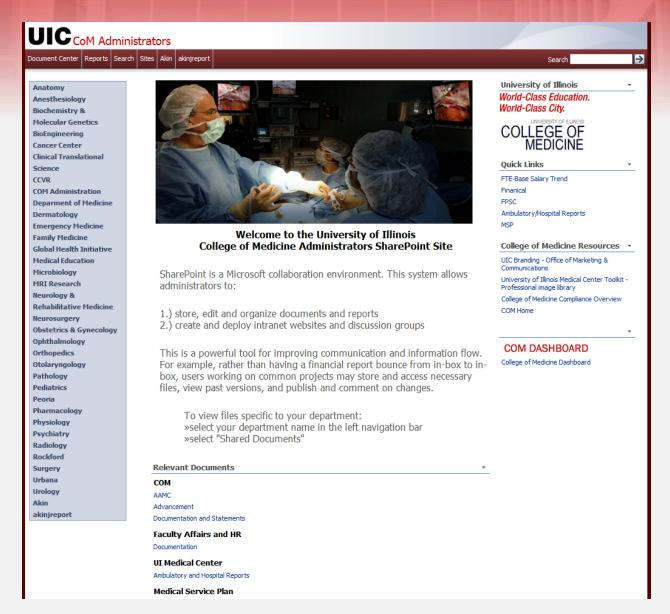




#### **COM Research Dollar Density Report**

	2015						
	Wet_Lab	Lab_Service	Lab NASF		Indirect		5 Year
	NASF	NASF	Total	<b>Direct Costs</b>	Costs	\$ Density	Average
College of Medicine Research Bldg	87,880	26,296	114,373	\$23,520,399	\$9,884,098	\$169	\$189
	13,825	2,862	16,687	\$6,185,059	\$2,935,449	\$279	\$275
	3,039	1,020	4,259	\$1,042,270	\$273,185	\$245	\$308
	13,298	3,601	16,899	\$3,403,914	\$1,870,215	\$194	\$187
	13,987	4,490	18,477	\$4,202,292	\$1,669,465	\$184	\$250
	6,830	1,795	8,625	\$1,220,314	\$583,271	\$137	\$118
	13,345	4,538	17,883	\$3,475,395	\$1,174,604	\$133	\$180
	10,045	2,995	13,038	\$1,842,339	\$820,068	\$128	\$130
	6,840	3,169	10,009	\$1,692,097	\$484,788	\$126	\$143
	1,286	633	1,919	\$215,698	\$43,372	\$112	\$46
	3,638	928	4,566	\$241,021	\$29,681	\$53	\$111
	881		881				\$0
	866	265	1,131				\$68
							\$87
							\$311
Medical Sciences Bldg	29,100	7,226	36,326	\$6,885,529	\$3,362,163	\$115	\$141
	7,346	994	8,340	\$3,517,237	\$1,572,273	\$230	\$270
	1,348	128	1,476	\$234,788	\$140,496	\$159	\$114
	6,962	1,288	8,250	\$1,058,580	\$543,438	\$122	\$116
	8,060	2,508	10,568	\$1,825,625	\$1,037,200	\$71	\$110
	5,384	2,308	7,692	\$249,299	\$68,756	\$32	\$93
Molecular Biology Research Bldg	38,371	11,086	49,457	\$6,651,467	\$3,255,815	\$121	\$128
	1,391	287	1,678	\$695,152	\$345,617	\$414	\$264
	29,322	8,933	38,255	\$4,694,629	\$2,518,732	\$118	\$119
	6,267	1,600	7,867	\$1,109,755	\$332,120	\$91	\$136
	1,391	266	1,657	\$151,930	\$59,346	\$54	\$151

#### **COM SharePoint Site**





## Workshop Summary

- Collaboration
- Networking
- Find the tool that fits
- Value of Assessment assessment, outcomes, plans for improvement
- Benchmarking
- Collecting data is not easy
- Similar questions different solutions



## Questions / Concerns?